


FINISHING | WEAN TO FINISH | NURSERY

STAINLESS STEEL FEEDERS





More Feeders, More Options

From nursery to finish, AP offers many feeders and options to support the ever-growing needs of modern pork production facilities.

WET/DRY FEEDING

AP's wet/dry feeder offers individual feeding compartments giving each pig access to the feed shelf and watering nipple through trough dividers that completely seal off the feed space. Not only does this prevent one pig from flooding the entire trough but this unique design allows each pig to create their own feed-to-water mixture in an individualized trough space.





EXCLUSIVE AP WET/DRY FEEDER FEATURES

- Individualized trough space and nipple allow each hog to mix their optimal feed-to-water ratio
- AquaGlobe Auto Flow Control Nipples regulate water flow, regardless of barn water pressure
- Built-in weep holes for each individual trough space to eliminate flooding potential
- "A" shaped shelf design and built in agitator help prevent feed clogging
- Every feeder includes a standard built-in hopper extension allowing extra feed capacity without paying for additional add-ons

The wet/dry feeder provides the greatest flexibility for all growth stages of wean-to-finish hogs. Crank adjustments allow positioning of the feed gate to achieve precise feed flow and less waste. Heavy-duty welded construction including welded tab connections and inner hopper bracing provide ample strength and stability to withstand the rigors of everyday use.



SIMPLE HAND CRANK FEED GATE ADJUSTMENT



WATER LINE GUARD



STRONG WELDED CORNERS



WELDED CENTER BRACING



DURABLE DIVIDER PANELS



WELDED DROP TUBE HOLDER



STEEL WATER LINE CONNECTION



TAB WELDED HOPPER CONSTRUCTION



AQUAGLOBE AUTO FLOW



HEMMED SEAMS FOR ADDITIONAL SAFETY



FINISHING & WEAN-TO-FINISH FEEDERS

AP finishing and wean-to-finish feeders are available with features and options designed to meet the specifications and expectations of modern pork production systems. Manufactured using corrosion resistant 304 stainless steel and welded construction, these feeders are engineered for durability, ease of cleaning, simple management and superior feed conversion performance.



NURSERY FEEDERS

AP Nursery Feeders are ideal for introducing weaned pigs to dry feed. These feeders feature welded construction, corrosion resistant 304 stainless steel, hemmed edges and AP's patented Quick Adjust feeder adjustment system for quick, easy and precise control of feed gate adjustment.







PIG STOP DIVIDERS

Standard on all AP nursery feeders to prevent pigs from becoming lodged in the feeder

OPTIONAL DROP TUBE HOLDER

Can be added to secure the fill system tube

STAINLESS STEEL FEEDERS

Easy Does It

Keeping it simple and convenient for the user and the animal has advantages in cost savings and reduced stress. From easy feed gate adjustments to easy access designs, AP feeders are an easy choice.

QUICK-ADJUST SYSTEM

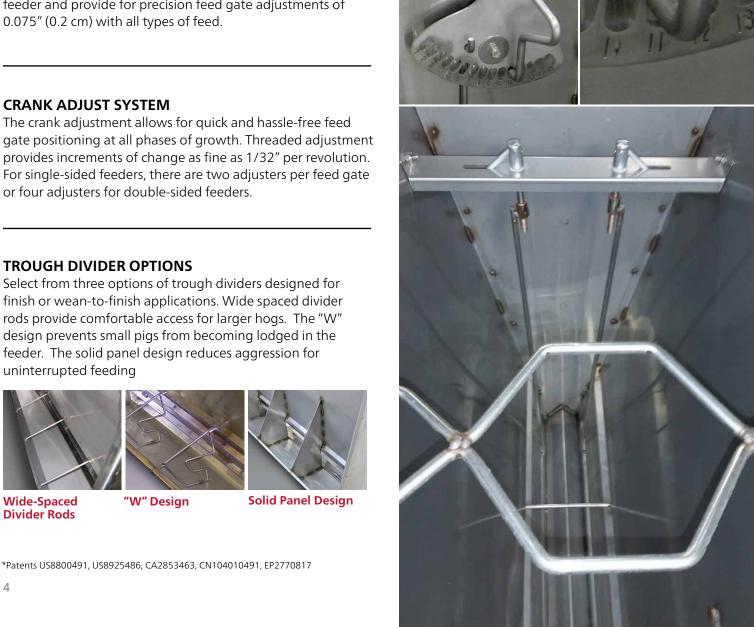
AP's patented* Quick-Adjust indexed feeder adjustment system requires only two adjusters per feeder, providing quick, accurate and consistent control of feed gate settings. Quick-Adjust feeders can be easily adjusted from the aisle of your finisher or nursery in half the time of competitor feeders. The indexed settings are permanently laser etched in the feeder and provide for precision feed gate adjustments of 0.075" (0.2 cm) with all types of feed.

gate positioning at all phases of growth. Threaded adjustment provides increments of change as fine as 1/32" per revolution. For single-sided feeders, there are two adjusters per feed gate or four adjusters for double-sided feeders.

finish or wean-to-finish applications. Wide spaced divider rods provide comfortable access for larger hogs. The "W" design prevents small pigs from becoming lodged in the feeder. The solid panel design reduces aggression for



Wide-Spaced



*Patent No. 8800491



When it comes to value, AP is committed to bringing you the very best in product craftsmanship, reliability, and industry best performance.



FEED SAVER LIPAP's feed trough lip reduces feed waste and is designed for added strength and easy cleaning.




DURABLE MATERIALAP feeders feature corrosion resistant 304 stainless steel and welded construction for lasting durability.



HEMMED EDGESAll exposed edges on the feeders are hemmed for additional safety and strength.



DROP TUBE HOLDERFinishing & Wean-to-Finish feeders feature convenient, welded in drop tube holders to secure the feed delivery tube and provide additional feeder strength.



THRU-ROD DESIGN FOR ADDED STRENGTHAP feeders with rod style dividers feature AP's thru-rod design. This design utilizes stainless steel divider rods that pass through the feeder for unparalleled strength and rigidity.

Finishing Feeders

40 TO 300 LB. PIGS

PART NUMBER	STYLE	LENGTH	HEIGHT	WIDTH	TROUGH SPACES	TROUGH SPACE WIDTH	TROUGH HEIGHT	TUBE BRACKET	APPROX. CAP. **
AP-DF*403-R		40.125"	36.25"	25.25"	Three	13.33"	4.5"	one	370 lbs
AP-DF*504-R	Double Sided	50.125"	36.25"	25.25"	Four	12.50"	4.5"	one	460 lbs.
AP-DF*605-R	Finish Feeder	60.125"	36.25"	25.25"	Five	12.00"	4.5"	two	550 lbs.
AP-DF*706-R		70.125"	36.25"	25.25"	Six	11.67"	4.5"	two	645 lbs.
AP-SF*403-R		40.125"	36.25"	14.5	Three	13.33"	4.5"	one	240 lbs.
AP-SF*504-R	Single Sided	50.125"	36.25"	14.5	Four	12.50"	4.5"	one	300 lbs.
AP-SF*605-R	Finish Feeder	60.125"	36.25"	14.5	Five	12.00"	4.5"	two	360 lbs.
AP-SF*706-R		70.125"	36.25"	14.5	Six	11.67"	4.5"	two	420 lbs.

Sizing recommendation - 1 pig per 2" of total trough length (recommendation can vary with size of pigs).

Wean to Finish Feeders

15 TO 300 LB. PIGS

PART NUMBER	STYLE	LENGTH	HEIGHT	WIDTH	TROUGH SPACES	TROUGH SPACE WIDTH	TROUGH HEIGHT	TUBE BRACKET	APPROX. CAP. **
AP-DF*403-W		40.125"	36.25"	25.25"	Three	13.33"	4.5"	one	370 lbs
AP-DF*504-W	Double Sided	50.125"	36.25"	25.25"	Four	12.50"	4.5"	one	460 lbs.
AP-DF*605-W	W-F Feeder	60.125"	36.25"	25.25"	Five	12.00"	4.5"	two	550 lbs.
AP-DF*706-W		70.125"	36.25"	25.25"	Six	11.67"	4.5"	two	645 lbs.
AP-SF*403-W		40.125"	36.25"	14.5	Three	13.33"	4.5"	one	240 lbs.
AP-SF*504-W	Single Sided	50.125"	36.25"	14.5	Four	12.50"	4.5"	one	300 lbs.
AP-SF*605-W	W-F Feeder	60.125"	36.25"	14.5	Five	12.00"	4.5"	two	360 lbs.
AP-SF*706-W		70.125"	36.25"	14.5	Six	11.67"	4.5"	two	420 lbs.

Sizing recommendation - 1 pig per 2" of total trough length (recommendation can vary with size of pigs).

Wean to Finish (Solid Dividers)

15 TO 300 LR PIGS

PART NUMBER	STYLE	LENGTH	HEIGHT	WIDTH	TROUGH SPACES	TROUGH SPACE WIDTH	TROUGH HEIGHT	TUBE BRACKET	APPROX. CAP. **
AP-DF*423-P	Double Sided	42.125"	36.25"	25.25"	Three	14.0"	4.5"	one	385 lbs
AP-DF*564-P		56.125"	36.25"	25.25"	Four	14.0"	4.5"	one	515 lbs.
AP-DF*705-P		70.125"	36.25"	25.25"	Five	14.0"	4.5"	two	645 lbs.
AP-SF*423-P	Single Sided W-F Feeder	42.125"	36.25"	14.5	Three	14.0"	4.5"	one	250 lbs.
AP-SF*564-P		56.125"	36.25"	14.5	Four	14.0"	4.5"	one	335 lbs.
AP-SF*705-P	vv-r reedei	70.125"	36.25"	14.5	Five	14.0"	4.5"	two	420 lbs.

Sizing recommendation - 1 pig per 2" of total trough length (recommendation can vary with size of pigs).

^{*}Swap the asterisk (*) in the part number with either (C) for Crank Adjust or (P) for Pivoting Quick-Adjust

^{**}Approximate capacity based on a level full feeder, feed density of 42 lbs. per cubic foot. Specifications are subject to change without notice.

Wean to Finish

HI2LO FEEDERS

PART NUMBER	STYLE	LENGTH	HEIGHT	WIDTH	TROUGH SPACES	TROUGH SPACE WIDTH	TROUGH HEIGHT	APPROX. CAP.**
AP-WDF302	Double Sided Wean-to-Finish Feeder	29.6"	39.5"	22.25"	2	14.8″	4"	283 lbs
AP-WDF483		47.6"	39.5"	22.25"	3	15.9"	4"	454 lbs
AP-WDF604		59.6"	39.5"	22.25"	4	14.9"	4"	570 lbs

PATENT PENDING

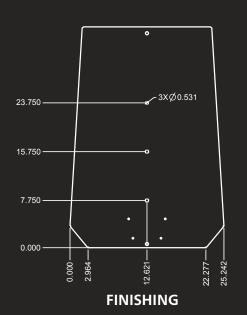
Nursery Feeders

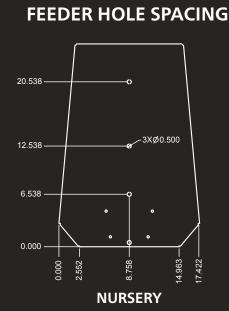
10 TO 80 LB. PIGS

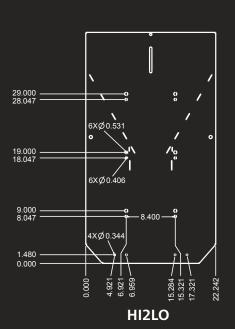
PART NUMBER	STYLE	LENGTH	HEIGHT	WIDTH	TROUGH SPACES	TROUGH SPACE WIDTH	TROUGH HEIGHT	APPROX. CAP.**
AP-DN*244	Double	24.06"	25.25"	17.2"	Four	6.0"	3.32"	107 lbs.
AP-DN*305		30.06"	25.25"	17.2"	Five	6.0"	3.32"	133 lbs.
AP-DN*366	Sided Nursery	36.06"	25.25"	17.2"	Six	6.0"	3.32"	160 lbs.
AP-DN*427	Feeder	42.06"	25.25"	17.2"	Seven	6.0"	3.32"	187 lbs.
AP-DN*488		48.06"	25.25"	17.2"	Eight	6.0"	3.32"	214 lbs.
AP-SN*244		24.06"	25.25"	11.5"	Four	6.0"	3.32"	86 lbs.
AP-SN*305	Single	30.06"	25.25"	11.5"	Five	6.0"	3.32"	107 lbs.
AP-SN*366	Sided Nursery	36.06"	25.25"	11.5"	Six	6.0"	3.32"	128 lbs.
AP-SN*427	Feeder	42.06"	25.25"	11.5"	Seven	6.0"	3.32"	150 lbs.
AP-SN*488		48.06"	25.25"	11.5"	Eight	6.0"	3.32"	172 lbs.

Sizing recommendation - 5 pigs per feed space, recommendation can vary with size of pigs.

^{**}Approximate capacity based on a level full feeder, feed density of 42 lbs. per cubic foot. Specifications are subject to change without notice.







^{*}Swap the asterisk (*) in the part number with either (C) for Crank Adjust or (P) for Pivoting Quick-Adjust

DURABLE FEEDING EQUIPMENT

AP finish, wean to finish, and nursery feeders are available with features and options designed to meet the specifications and expectations of today's modern pork production systems.



You've Got Options

Looking for other feeding options? Ask about our complete line of drop feeders including Econo-Drop, Ultra-Drop, Accu-Drop, INTaK, or Farrowing feeders. Or, if true individual animal nutrition is what you need, the AP Electronic Sow Feeder is a perfect solution.





AUTOMATED PRODUCTION SYSTEMS 1004 E. Illinois St. Assumption, IL 62510 USA Tel: 217-226-4449 Fax: 217-226-3540 Int'l Tel: 217-226-4401 Tech Support: 712-239-1011

For more information on AP's many products and services, contact your local AP representative or visit us online at:

www.automatedproduction.com

